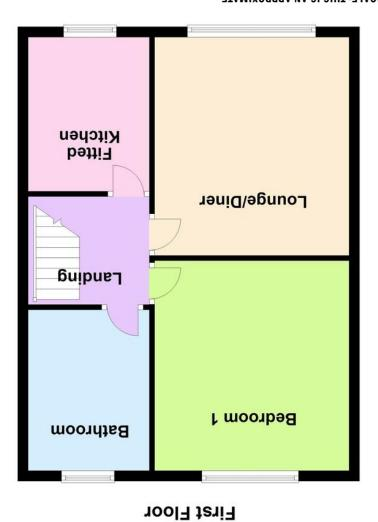






NOT TO SCALE: THIS IS AN APPROXIMATE GUIDE TO THE RELATIONSHIP BETWEEN ROOMS




Ground Floor

Entrance
Hall
Hallway

*Please note that on occasion the EPC may not be available due to reasons beyond our control, the Regulations state that the EPC must be presented within 21 days of initial marketing of the property. Therefore we recommend that you regularly monitor our website or email us for updates. Please feel free to relay this to your Solicitor or License Conveyor.

If you require the full EPC certificate direct to your email address please contact the sales branch marketing this property and they will email the EPC certificate to you in a PDF format



Boldmere | 0121 321 3991








- •NO UPWARD CHAIN
- •FIRST FLOOR FLAT
- •IMMACULATELY PRESENTED THROUGHOUT
- LOUNGE
- DOUBLE BEDROOM
- •FITTED KITCHEN





















Property Description

A fantastic opportunity has arisen to purchase this beautifully presented one bedroom first floor flat where, viewing is considered essential to appreciate the size and standard of accommodation on offer. In brief the accommodation comprises hallway, landing, fitted kitchen, lounge/diner, master bedroom and bathroom. The property benefits from allocated parking space, and double glazing and gas central heating (both where specified). The residence occupies this sought after residential location set in the heart of Boldmere and conveniently situated for amenities including the shops, bars and restaurants within Boldmere with public transport on hand including Wylde Green railway station within reach. Easy access to Birmingham Grand Central Station and commuter networks.

The property is approached via communal parking area with communal entrance door into the communal hall and door off to the side and stairs to the first floor landing.

LANDING Having doors off to bedroom, bathroom and loft

LOUNGE 13' 4" $\max x$ 12' $\max (4.06 \text{m x} 3.66 \text{m})$ Having doors off to bedroom, bathroom and loft access.

KITCHEN 7' 8" max x 9' 7" max (2.34m x 2.92m) Having double glazed window to front elevation, being fitted to comprise of a range of wall, drawer and base level units with work surface over, incorporating a sink unit with drainer and mixer taps, integrated oven, hob and extractor fan and space for further white goods.

MASTER BEDROOM 12'1" max \times 13'3" max (3.68m \times 4.04m) Having double glazed window to rear, central heating radiator and the main focal point of the room being a feature fireplace.

BATHROOM 7'6" \times 9'8" (2.29 m \times 2.95m) Having opaque window to rear garden, chrome effect heated towel rail, complimentary tiling, suite comprising panelled bath with mixer shower over, separate shower cubicle with shower over, low flush wc, pedestal hand wash basin.

Council Tax Band A - Birmingham City Council

FIXTURES AND FITTINGS as per sales particulars.

TENURE

The Agent understands that the property is leasehold with approximately 120 years remaining. Service Charge is currently running at £50 per annum and Ground Rent is currently running at £200 per annum. However we are still awaiting confirmation from the vendors Solicitors and would advise all interested parties to obtain verification through their Solicitor or Surveyor.

GREEN AND COMPANY has not tested any apparatus, equipment, fixture or services and so cannot verify they are in working order, or fit for their purpose. The buyer is strongly advised to obtain verification from their Solicitors or Surveyor. Please note that all measurements are approximate. If you require the full EPC certificate direct to your email address please contact the sales branch marketing this property and they will email the EPC certificate to you in a PDF format

*Please note that on occasion the EPC may not be available due to reasons beyond our control, the Regulations state that the EPC must be presented within 21 days of initial marketing of the property. Therefore we recommend that you regularly monitor our website or email us for updates. Please feel free to relay this to your Solicitor or License Conveyor.

WANT TO SELL YOUR OWN PROPERTY?
CONTACT YOUR LOCAL GREEN & COMPANY BRANCH ON 0121
321 3991