

ភ្ល៍ ខ្លី



- IIIP

28.8



6 Station Approach Ashford

Middlesex

TW 15 2QN

sismith

**s smith** estate agents

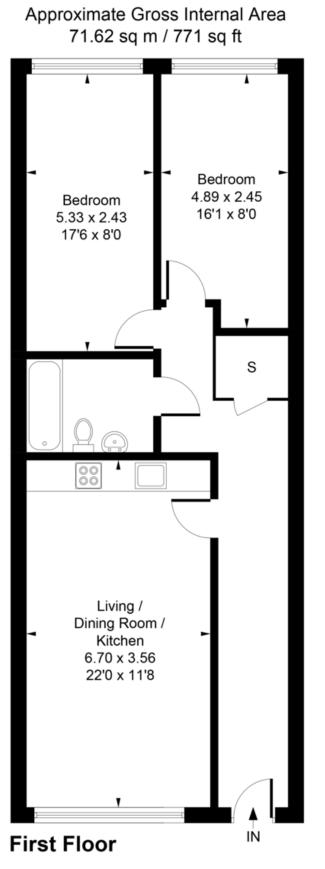


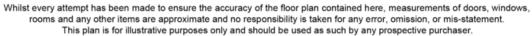
19 Fir Tree Place, Church Road, Ashford, TW15 2PH Guide Price £275,000 - Leasehold

This immaculate, chain free conversion set centrally in Ashford High Street is ideal with a long lease and low service charges. This two double bedroom apartment is offered completely re-furbished throughout and offers: a spacious open-plan lounge/dining area, a stylish fitted kitchen, two large double bedrooms, and a modern bathroom suite. The property also benefits from allocated parking and shared bike storage. Being in the heart of Ashford town centre, only a short walk from the shops, Station and local schools. Viewings come highly recommended!


t: 01784 243333 e: ashford@sjsmithestateagents.co.uk www.sjsmithestateagents.co.uk

- NO CHAIN
- TWO LARGE BEDROOMS
- RE-FURBISHED THROUGHOUT









## **Council Tax**

Spelthorne Borough Council, Tax Band TBC being £TBC for 2025/26 Council tax bands can be reassessed by local authorities at any point, the council tax band is only taken at point of listing and should not be relied on as current banding

### Lease and service charge information, all to be confirmed via solicitors;

Tenure: Leasehold 180 years remaining Service Charge: £600 per annum Ground rent: £50 per annum

Agent note Under Consumer Protection Regulations we have endeavoured to make these details as reliable and as accurate as possible. The accuracy is not guaranteed and does not form part of any contract as the details are prepared as a general guide. We have not carried out a detailed survey or tested any appliances, specific fittings, or services (gas/electric). Room sizes should not be relied upon for carpets or furnishing nor should internal photos as these are intended as a guide only and may have changed since. It should not be assumed that any furniture/fittings are included. Lease, ground rent, maintenance or any other charges have been provided by the vendor and their accuracy cannot be guaranteed. We always advise a buyer should obtain verification on points via a solicitor

# ALLOCATED PARKING

- GAS CENTRAL HEATING •
- EPC RATING BAND D

